CBS Colegio Bautista Shalom



English Course 1 First Grade Second Bimester

Contents

FAMILY TREE

- ✓ PERSONAL PRONOUNS
 - SUBJECT OBJECT

EXPRESSING POSSESSION OF THINGS, ANIMALS OR PEOPLE ACCORDING TO THE SUBJECT

- ✓ POSSESSIVE ADJECTIVES
 - POSITION OF THE POSSESSIVE ADJECTIVES
 - CONCORDANCE OF THE POSSESSIVE ADJECTIVES
 - PLURAL O SINGULAR NOUNS WITH POSSESSIVE ADJECTIVES

THE ARTICLES A - AN

✓ PLURALS

SIMPLE PRESENT TENSE

- ✓ ENGLISH GRAMMAR RULES
 - VERB CONJUGATION & SPELLING
 - NEGATIVE SENTENCES IN THE SIMPLE PRESENT TENSE
 - NEGATIVE CONTRACTIONS
 - WORD ORDER OF NEGATIVE SENTENCES
 - QUESTIONS IN THE SIMPLE PRESENT TENSE
 - WORD ORDER OF QUESTIONS WITH DO AND DOES
 - SHORT ANSWERS WITH DO AND DOES
- ✓ VERB TO BE IN PRESENT TENSE
 - ENGLISH GRAMMAR RULES

IRREGULAR VERBS

- ✓ PRESENT CONTINUOUS
- ✓ PRESENT CONTINUOUS QUESTIONS
- ✓ PRESENT CONTINUOUS NEGATIVES
- ✓ STATIVE VERBS

CARDINAL AND ORDINAL NUMBERS IN ENGLISH

NOTE: As you progress in learning each of the topics developed you will find exercises to solve with the help of your teacher. Write each exercise on sheets and solve each one according to the instructions.

FAMILY TREE

Do you know what a family tree is? It is a chart of the family lineage in a form of a tree.

The **trunk** represents the **parents**.

The **branches** grow from the trunk - they represent the children.

When the children get married, they add the name of their spouse to their branch.

Over the years, small new branches emerge from each branch -these are grandchildren.

These branches, too, will young grow branches -these are great the grandchildren!

The trunk rises and grows from roots.

The **roots** of the family tree represent the **grand** patents and the great-grand parents.

There are family trees that contain more than 7 generations!

There are family trees that photographs of family members were added to it.

Here is the family tree of the Silver family.

Do you see how the tree is drawn?

Although we do not know this family at all, by looking at the tree we can learn a few things:

The Silver family has five children.

We know -according to the order of the branches from left to right -who is the

oldest, who is next, and so on till the youngest child.


We know the names of all the family members.

We also understand that the mother's maiden name is Gold -her parents' last name is Gold.

And if we look into it more, and compare the names, it seems that the baby was probably named after his grandfather.

Since the family name is that of an Ashkenazic family -and the Ashkenazim do not name a child after someone that's living -we assume that the grandfather passed away recently, because when the previous son was born -he was not named after his grandfather, which means that his grandfather was still living!

See how many things we can learn by studying an unfamiliar family tree!



PERSONAL PRONOUNS

We have both subject pronouns and object pronouns:

Subject	Object
1	me
you	you
he	him
she	her
it	it
we	us
you	you
they	them

We use subject pronouns as the **subject** of a verb:

I <u>like</u> your dress. You are late. He <u>is</u> my friend. It is raining. She is on holiday. We <u>live</u> in England. They come from London.

Be careful!

English clauses always have a subject.

His father has just retired. > He was a teacher. (NOT Was a teacher.) I'm waiting for my wife. > **She** is late. (NOT Is late.)

The imperative, which is used for orders, invitations and requests, is an exception:

Stop!

Go away.

Please come to dinner tomorrow.

Play it again, please.

If there is no other subject, we use it or there. We call this a dummy subject.

We use object pronouns as the **object** of a verb:

Can you **help** me, please? I can **see** you. She doesn't <u>like</u> him. I **saw her** in town today.

We <u>saw</u> them in town yesterday, but they didn't <u>see</u> us.

...and after prepositions:

She is waiting <u>for</u> me.
I'll get it <u>for</u> you.
Give it <u>to</u> him.
Why are you looking <u>at</u> her?
Don't take it <u>from</u> us.
I'll speak <u>to</u> them.

HE, SHE AND THEY

We use **he/him** to refer to men, and **she/her** to refer to women. When we are not sure if we are talking about a man or a woman, we use **they/them**:

This is **Jack. He**'s my brother. I don't think you have met **him.** This is **Angela. She**'s my sister. Have you met **her** before? You could go to a **doctor**. **They** might help you. Talk to a **friend.** Ask **them** to help you.

YOU AND THEY

We use **you** to talk about people in general, including the speaker and the hearer:

You can buy this book everywhere. = This book is on sale everywhere. **You** can't park here. = Parking is not allowed here.

We use **they/them** to talk about institutions and organisations:

They serve good food here. (They = the restaurant) Ask **them** for a cheaper ticket. (Them = the airline)

...especially the government and the authorities:

They don't let you smoke in here. **They** are going to increase taxes. **They** are building a new motorway. **They** say it's going to rain tomorrow.

ΙT

We use it to talk about ourselves:

• on the telephone:

Hello. It's George.

• when other people cannot see us:

It's me. It's Mary. (Mary is knocking on the door)

We also use it to talk about other people:

when we point people out for the first time:

Look. **It**'s Paul McCartney. Who's that? I think **it**'s John's brother.

when we cannot see someone and we ask them for their name:

Hello. Who is it? (Someone answering the phone) Who is it? (Someone about to answer the door)

EXERCISE 01: Write on the line the correct personal pronoun

1.	She	often reads books. (Leila)	7.		are in the garden. (the roses)
2.		is watching TV. (Alan)	8.		is driving his car. (John)
3.		is green. (the dress)	9.		is from Bristol. (Liza)
4.		are on the wall. (the pictures)	10.		has got a brother. (Diana)
5.		is running. (the cat)	11.	Have	got a car, Sue?
6.		are watching TV. (my sister and I)			

EXERCISE 02: Write on the line me, you, him, her, it, us, you or them

1.	Who is that woman? Why are you looking at	?	9. I don't like dogs. I'm afraid of .			
2.	Do you know that man? Yes, I work with		10. Where is she? I want to talk to			
3.	I am talking to you. Please listen to		11. Those apples are bad. Don't eat!			
4.	These photos are nice. Do you want to look at		?12. I don't know this girl. Do you know	?		
5.	I like that camera. I am going to buy		13. Alan never drinks milk. He doesn't like			
6.	I don't know Peter's girlfriend. Do you know	?	14. Where are the children? Have you seen		?	
7.	Where are the tickets? I can't find		15. I can't find my pencil. Can you give one to			•
8.	We are going to the disco. Can you come with		?			

EXPRESSING POSSESSION OF THINGS, ANIMALS OR PEOPLE ACCORDING TO THE SUBJECT

There are some forms of expressing possession; one of the most common is using the possessive adjectives.

Listen to the next dialogue between two students (scan the QR Code)

In the English language there are different pronouns: personal pronouns, object pronouns, possessive pronouns, and more.

These pronouns sometimes confuse students so in this unit you will learn how to use the pronouns correctly.



POSSESSIVE ADJECTIVES

They are words that modify a noun to show a form of possession, a sense of belonging or ownership to a specific person, animal or thing.

The possessive adjectives that are used in the English language are: my, your, our, its, her, his, and their; each one corresponds to a subject pronoun.



MY

- It is always used for the pronoun *I*.
- It is used for singular or plural nouns.
- It is used for a girl or a man.

For example:



My name is Joe.

My name is Anna.

My dog is black.

My cats are white.

YOUR

- It is always used for the pronoun *you* in singular or in plural.
- It is for male or female owners.

For example:



Your name is Christopher (a male subject).

What is **your e- mail** Sharon? (a female subject)

Girls, can you write **your phone numbers** on the list? (plural female subjects).

Please boys, write on the list **your first names** and **your e-mails** (plural male subjects).

HIS

- It is used when the subject is a male person.
- It is for plural or singular nouns.

For example:



What is his name?

Harry lives in Paris; **his house** is near the Eiffel tower (singular).

Homer likes cars, **his cars** are four sport ones (plural).

HER

- It is used when the subject is a female person.
- It is for plural or singular nouns.

For example:



What is her name?

Mary lives in New York; **her house** is small but beautiful (singular).

Anna likes animals; **her pets** are three white cats (plural).

ITS

- It is used when the subject is only one thing or one animal.
- It is for plural or singular nouns.

For example:



What a cute puppy what is **its name**?

The dog always moves its tail, when it sees its owner (singular).

Hey, The TV wireless control doesn't have its batteries (plural).

The table has **its four legs** too short (plural).

OUR

- It is used when the subject is we.
- It is used with singular or plural nouns.

For example:



We are rich; **our house** has pools and gardens (singular).

We like our school and **our teachers** (singular /plural).

Our dogs are not dangerous (plural).

YOU

- It is always used for the pronoun you in singular or in plural.
- It is for male or female owners.

For example:



THEIR

- It is used when the subject is they.
- It is used for people, animals or things.
- It is used for plural or singular nouns.

For example:



Your name is Christopher (a male subject).

What is **your e- mail** Sharon? (a female subject)

Girls, can you write **your phone numbers** on the list? (Plural female subjects).

Please boys, write on the list **your first names** and **your e-mails** (plural male subjects).

These dogs don't have **their tails** and **their ears**? (animals)(Plural /plural).

The boys gave me **their money** for **their books** (people) (singular/plural).

In Arabia the dogs don't have **their vaccines** for sicknesses (plural).

The boys have **their own apartment** (singular).

In Israel, all the cars don't have **their plates** (things) (plural).

POSITION OF THE POSSESSIVE ADJECTIVES

They are adjectives, so like other adjectives they are located before the noun.

Possessive adjective + noun

Example:

My House Your Book Their Car

CONCORDANCE OF THE POSSESSIVE ADJECTIVES

The possessive adjectives always agree with the possessor and not with the thing, animal or person that is possessed.

Examples:

My house is big (**"I"** is the subject that possess a house). **Her husband** works in a bank (**"She"** is the subject that possess a husband). **His mother** is a teacher (**"He"** is the subject that possesses a mother).

PLURAL O SINGULAR NOUNS WITH POSSESSIVE ADJECTIVES

They are used in the same form for plural or singular nouns

- Our car is expensive (a singular thing).
- Our cars are expensive (plural things).
- My book is interesting (Singular).
- **My books** are interesting (Plural).
- Our son is handsome (Singular).
- Our sons are handsome (Plural).

EXERCISE 03: Write on the line my, your, his, her, its, our and their

 I don't know the time because 	I can't find	watch.
2. What's the boy's name?	name is Ben Sco	tt.
3. Debbie has got a cat.	cat is very lively.	
4. The dog is very cute	name is Ben.	
5. We are at school so	chool is very nice.	
6. I have a new laptop.	_ laptop is white.	
7. I'm from Seattle. Most of	friends are from	Seattle, too.
8. The rabbit is white	cage is in the garden.	
9. Sandra and Jenny are friends.	school is in	the city centre.
10. The Millers have a new car.	car is blue.	

THE ARTICLES A - AN

Articles in English are complicated, and there are many rules for their use. However, learning a few general rules about the use of the articles is helpful; the logic of these rules can be transferred to most uses of the article.

a + consonant sounda bagan + vowel soundan eraser

PLURALS




Note: Sunglasses and glasses are always plural.

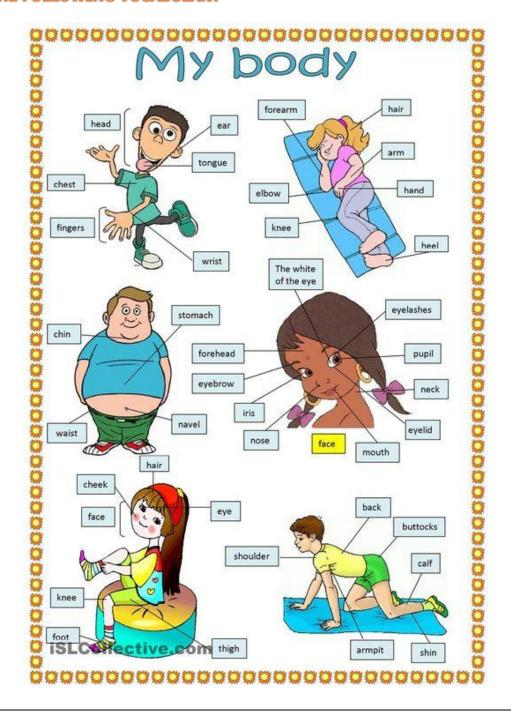
EXERCISE 04: Type the correct item by completing the following sentences

- **1.** My father is ____doctor.
- 2. My mother is _____architect.
- **3.** My sister goes to____university in the north.
- **4.** There is____hotel near here.
- **5.** He is____honest person.

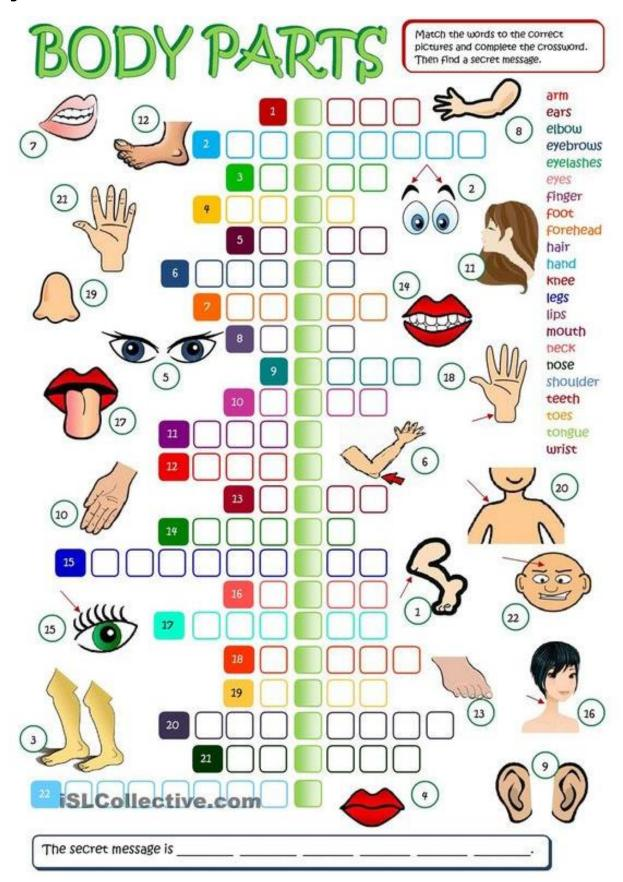
EXERCISE 05: Write the correct article (a, or and) on the line



PRACTICE THE FOLLOWING VOCABULARY



EXERCISE 06: Match the words to the correct pictures and complete the crossword. Then find a secret message



PRACTICE THE FOLLOWING VOCABULARY



SIMPLE PRESENT TENSE

ENGLISH GRAMMAR RULES

The simple present tense in English is used to describe an action that is regular, true or normal. We use the present tense:

1. for repeated or regular actions in the present time period.

- ✓ I take the train to the office.
- ✓ The train to Berlin leaves every hour.
- ✓ John sleeps eight hours every night during the week.

2. for facts.

DAILY PLAN

- ✓ The President of The USA lives in The White House.
- ✓ A dog has four legs.
- ✓ We come from Switzerland.

3. for habits.

- ✓ I get up early every day.
- ✓ Carol brushes her teeth twice a day.
- ✓ They travel to their country house every weekend.

4. For things that are always / generally true.

- ✓ It rains a lot in winter.
- ✓ The Queen of England **lives** in Buckingham Palace.
- ✓ They speak English at work.

VERB CONJUGATION & SPELLING

We form the present tense using the base form of the infinitive (without the TO). In general, in the third person we add '**S**' in the third person.

Subject	Verb	The Rest of the sentence
I / you / we / they	speak / learn	English at home
he / she / it	speak s / learn s	English at home

The spelling for the verb in the third person differs depending on the ending of that verb:

- 1. For verbs that end in -O, -CH, -SH, -SS, -X, or -Z we add -ES in the third person.
 - ✓ go goes
 - ✓ catch catches
 - √ wash washes
 - √ kiss kisses
 - √ fix fixes
 - ✓ buzz buzzes
- 2. For verbs that end in a consonant + Y, we remove the Y and add -IES.
 - √ marry marries
 - ✓ study studies.
 - ✓ carry carries.
 - ✓ worry worries.

NOTE: For verbs that end in a **vowel + Y**, we just add **-S**.

- √ play plays
- √ enjoy enjoys
- √ say says

NEGATIVE SENTENCES IN THE SIMPLE PRESENT TENSE

To make a negative sentence in English we normally use Don't or Doesn't with all verbs EXCEPT **To Be** and **Modal verbs** (can, might, should etc.).

Affirmative: You speak French. Negative: You **don't** speak French.

You will see that we add **don't** between the subject and the verb. We use **Don't** when the subject is **I**, **you**, **we** or **they**.

Affirmative: He speaks German. Negative: He **doesn't** speak German.

When the subject is **he**, **she** or **it**, we add **doesn't** between the subject and the verb to make a negative sentence. Notice that the letter **S** at the end of the verb in the affirmative sentence (because it is in third person) disappears in the negative sentence. We will see the reason why below.

NEGATIVE CONTRACTIONS

Don't = Do not Doesn't = Does not

I don't like meat = I do not like meat.

There is no difference in meaning though we normally use contractions in spoken English.

WORD ORDER OF NEGATIVE SENTENCES

Subject	don't/doesn't	Verb*	The Rest of the sentence
I / you / we / they	don't	have / buy	cereal for breakfast
he / she / it	doesn't	eat / like etc.	cereal for breaklast

The following is the word order to construct a basic negative sentence in English in the Present Tense using **Don't** or **Doesn't**.

Verb: The verb that goes here is the base form of the infinitive = the infinitive without TO before the verb. Instead of the infinitive **to have** it is just the **have** part.

Remember that the infinitive is the verb before it is conjugated (changed) and it begins with **TO**. For example: to have, to eat, to go, to live, to speak etc.

Examples of Negative Sentences with Don't and Doesn't:

- ✓ You don't speak Arabic.
- ✓ John doesn't speak Italian.
- ✓ We don't have time for a rest.
- ✓ It **doesn't** move.
- \checkmark They **don't** want to go to the party.
- ✓ She doesn't like fish.

QUESTIONS IN THE SIMPLE PRESENT TENSE

To make a question in English we normally use Do or Does. It has no translation in Spanish though it is essential to show we are making a question. It is normally put at the beginning of the question.

Affirmative: You speak English. Question: **Do** you speak English?

You will see that we add **DO** at the beginning of the affirmative sentence to make it a question. We use **Do** when the subject is **I**, **you**, **we** or **they**.

Affirmative: He speaks French. Question: **Does** he speak French?

When the subject is **he**, **she** or **it**, we add **DOES** at the beginning to make the affirmative sentence a question. Notice that the letter **S** at the end of the verb in the affirmative sentence (because it is in third person) disappears in the question. We will see the reason why below.

We **DON'T** use **Do** or **Does** in questions that have the verb **To Be** or **Modal Verbs** (can, must, might, should etc.)

WORD ORDER OF QUESTIONS WITH DO AND DOES

The following is the word order to construct a basic question in English using **Do** or **Does**.

Do/Does	Subject	Verb*	The Rest of the sentence	
Do	I / you / we / they	have / need	a new bike?	
Does	he / she / it	want etc.	a new bike?	

Verb: The verb that goes here is the base form of the infinitive = The infinitive without TO before the verb. Instead of the infinitive to have it is just the have part.

Remember that the infinitive is the verb before it is conjugated (changed) and it begins with TO. For example: to have, to eat, to go, to live, to speak etc.

Examples of Questions with Do and Does:

- ✓ **Do** you need a dictionary?
- ✓ Does Mary need a dictionary?
- ✓ **Do** we have a meeting now?
- ✓ Does it rain a lot in winter?
- ✓ **Do** they want to go to the party?
- **Does** he like pizza?

SHORT ANSWERS WITH DO AND DOES

In questions that use do/does it is possible to give short answers to direct questions as follows:

Sample Questions	Short Answer (Affirmative)	Short Answer (Negative)
Do you like chocolate?	Yes, I do.	No, I don't.
Do I need a pencil?	Yes, you do.	No, you don't.
Do you both like chocolate?	Yes, we do.	No, we don't.
Do they like chocolate?	Yes, they do.	No, they don't.
Does he like chocolate?	Yes, he does.	No, he doesn't.
Does she like chocolate?	Yes, she does.	No, she doesn't.
Does it have four wheels?	Yes, it does.	No, it doesn't.

However, if a question word such as who, when, where, why, which or how is used in the question, you cannot use the short answers above to respond to the question.

FORM OF AFFIRMATIVE SENTENCES (PART 2)

EXERCISE 07: Put the verbs into the correct form

- **1.** I (to like) lemonade very much. **2.** The girls always (to listen) _to pop music. 3. Janet never (to wear)____ ieans. 4. Mr Smith (to teach)_____ Spanish and French.
- **5.** You (to do)______ your homework after school.

SIMPLE PRESENT WITH "HAVE" AND "BE"

EXERCISE 08: Fill in the correct form of the verbs

1. We (to have)	a nice garden.
2. She (to be)	six years old.
3. Simon (to have)	two rabbits and five goldfish.
4. I (to be)	from Vienna, Austria.
5. They (to be)	Sandy's parents.

NEGATIVE SENTENCES

EXERCISE 09: Make negative sentences

1.	My father makes breakfast. \rightarrow
2.	They are eleven. \rightarrow
3.	She writes a letter. \rightarrow
4.	I speak Italian. →

PRACTICE THE FOLLOWING VOCABULARY

TIME

Twelve o'clock	Six o'clock
One o'clock	Seven o'clock
Two o'clock	Eight o'clock
Three o'clock	Nine o'clock
Four o'clock	Ten o'clock



Five o'clock



Eleven o'clock

Because it can be difficult to say whether 12 o'clock is during the day or the night, we use two special terms.




00:00 and 24:00 = Twelve midnight (or midnight)



12:00 = Twelve noon (or noon)

EXERCISE 10: Determine the time



VERB TO BE IN PRESENT TENSE

ENGLISH GRAMMAR RULES

To Be - Affirmative

Subject	То Ве	Examples
I	am	I am from New Zealand.
You	are	You are Chilean.
Не	is	He is twenty years old.
She	is	She is a nurse.
It	is	It is a big dog.
We	are	We are intelligent.
You	are	You are students.
They	are	They are married.

To Be - Contractions

Contractions of **To Be** are very frequent when we are speaking.

То Ве	Contraction	Examples
I am	I'm	I'm from New Zealand.
You are	You're	You're Chilean.
He is	He's	He's twenty years old.
She is	She's	She's a nurse.
It is	It's	It's a big dog.
We are	We're	We're intelligent.
You are	You're	You're students.
They are	They're	They're married.

To Be - Negative Sentences

The negative of **To Be** can be made by adding **not** after the verb.

Subject	То Ве	Examples
I	am not	I am not from Spain.
You	are not	You are not Australian.
Не	is not	He is not thirty years old.
She	is not	She is not a secretary.
It	is not	It is not a small cat.
We	are not	We are not stupid.
You	are not	You are not teachers.
They	are not	They are not single.

To Be - Negative Contractions

There are two ways of forming contractions of **To Be** in negative sentences. One is with a contraction of the **subject** and the **verb** (e.g. I am = I'm) OR a contraction of the **verb** and **not** (e.g. are not = aren't)

I'm not from Spain.		*
You're not Australian.	OR	You aren't Australian.
He's not thirty years old.	OR	He isn't thirty years old.
She's not a secretary.	OR	She isn't a secretary.
It's not a small cat.	OR	It isn't a small cat.
We're not stupid.	OR	We aren't stupid.
You're not teachers.	OR	You aren't teachers.
They're not single.	OR	They aren't single.

^{*} Notice that the only possible contraction for **I am not** is **I'm not**.

To Be - Questions

To create questions with **To Be**, you put the **Verb** before the **Subject**.

Affirmative	You	are	happy.
	Subject	Verb	
Question	Are	you	happy?
	Verb	Subject	

Affirmative	Question
I am intelligent.	Am I intelligent?
You are a student.	Are you a student?
He is a pilot.	Is he a pilot?
She is from Spain.	Is she from Spain?
It is a big house.	Is it a big house?
We are ready.	Are we ready?
You are doctors.	Are you doctors?
They are rich.	Are they rich?

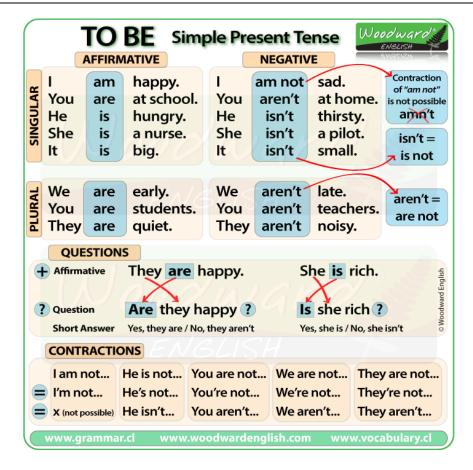
To Be - Short Answers

In spoken English, we usually give short answers in response to questions.

Are you a student? - Yes, I am (a student). The last part (a student) is not necessary. We use shorts answers to avoid repetition, when the meaning is clear.

Question	Short Answers**	Short Answers
Am I intelligent?	Yes, you are.	No, you aren't.
Are you a student?	Yes, I am.	No, I am not.
Is he a pilot?	Yes, he is.	No, he isn't.
Is she from Spain?	Yes, she is.	No, she isn't.
Is it a big house?	Yes, it is.	No, it isn't.
Are we ready?	Yes, we are.	No, we aren't.
Are you doctors?	Yes, we are.	No, we aren't.
Are they rich?	Yes, they are.	No, they aren't.

^{**} With **To Be**, We don't use contractions in **affirmative** short answers unless there is additional information after it (in which case they are no longer considered short answers).



IRREGULAR VERBS

What's the Difference between Regular and Irregular Verbs?

In the context of verbs, we use the term inflection to talk about the process of changing a verb form to show tense, mood, number (i.e. singular or plural), and person (i.e. first person, second person, or third person).

Regular verbs

Many English verbs are **regular**, which means that they form their different tenses according to an established pattern. Such verbs work like this:

Presen	t	tense	form	ation
r i eseii		rense	10111	ıatıvı

In the present simple tense, the basic form of a regular verb only changes in the 3rd person singular, as follows:

Verb	3rd person singular present tense	present participle
laugh	he/she laughs	laughing
love	he/she loves	loving
boo	he/she boos	booing

Most verbs just add -s to the basic form (e.g. take/takes, seem/seems, look/looks). Verbs that end with a vowel other than e add -es (e.g. go/goes, veto/vetoes, do/does).

Verbs that end with -s, -z, -ch, -sh, and -x add -es (e. g. kiss/kisses, fizz/fizzes, punch/punches, wash/washes, mix/mixes).

If the verb ends in a consonant plus -y, change the y to an i before adding -es (e.g. hurry/hurries, clarify/clarifies). But if the verb ends in a vowel plus -y, just add -s (e.g. play/plays, enjoy/enjoys).

To make the present participle of regular verbs:

If the basic form of the verb ends in a consonant or a vowel other than e, add the ending - ing (e.g. laugh/laughing, boo/booing).

If the verb ends in e, drop the e before adding -ing (e.g. love/loving, hope/hoping). If the basic form ends in y just add -ing (e.g. hurry/hurrying, clarify/clarifying).

Irregular verbs

There are many irregular verbs that don't follow the normal rules. Here are the forms of some of the most common irregular verbs:

Verb	3 rd person singular present tense	present participle	Verb	3 rd person singular present tense	present participle
be	İs	being	make	makes	making
begin	begins	beginning	meet	meets	meeting
bite	bites	biting	put	puts	putting
break	breaks	breaking	read	reads	reading
buy	buys	buying	/ri:d/	reads	reading
choose	chooses	choosing	ride	rides	riding
come	comes	coming	ring	rings	ringing
dig	digs	digging	rise	rises	rising
do	does	doing	run	runs	running
drink	drinks	drinking	say	says	saying
eat	eats	eating	see	sees	seeing
fall	falls	falling	sell	sells	selling
feel	feels	feeling	set	sets	setting
find	finds	finding	sing	sings	singing
get	gets	getting	sell	sells	selling
go	goes	going	set	sets	setting
grow	grows	growing	sing	sings	singing
have	has	having	sit	sits	sitting
hide	hides	hiding	stand	stands	standing
keep	keeps	keeping	stick	sticks	sticking
know	knows	knowing	take	takes	taking
lay	lays	laying	teach	teaches	teaching
lead	leads	leading	think	thinks	thinking
leave	leaves	leaving	wake	wakes	waking
lie	lies	lying			
lose	loses	losing			

EXERCISE 11: Put the correct verb forms on the line use simple present

1 I sing → she

6 I say → he

2 I play → she

7 I walk → he

3 I read → she

8 I pass → he

4 I go → she

9 I must → he

5 I ask → she

10 I hurry → he

EXERCISE 12: Choose the correct form of verb "live" and write it on the line

3

I in Australia.



It in Africa.



You in Mexico.



We in England.



He in Brazil.



You in Turkey.



She in Italy.



They in Spain.

EXERCISE 13: Choose the correct form of verb "play" and write it on the line



I football.



You ____ tennis.



He ____ video games.



She ____ rugby.



___ golf.



We ____ the guitar.



You ____ the piano.



They ____ basketball.

PRESENT CONTINUOUS

The present continuous is made from the **present tense of the verb** be and the **-ing form** of a verb:

l am	worki ng
You are	play ing
Не іs	talk ing
She is	liv ing
It is	eat ing
We are	stay ing
They are	sleep ing

We use the present continuous to talk about:

activities at the moment of speaking:

I'm just leaving work. I'll be home in an hour. Please be quiet. The children are sleeping.

future plans or arrangements:

Mary **is going** to a new school **next term**. What are you doing next week?

PRESENT CONTINUOUS QUESTIONS

We make questions by putting **am**, **is** or **are** in front of the **subject**:

Are you listening? Are they coming to your party? When is she going home? What am <u>I</u> doing here?

PRESENT CONTINUOUS NEGATIVES

We make negatives by putting \underline{not} (or $\underline{n't}$) after am, is or are:

I'm not doing that. You aren't listening. (or You're not listening.) They **aren't** coming to the party. (or They're <u>not</u> coming to the party.) She isn't going home until Monday. (or She's not going home until Monday.)

STATIVE VERBS

We do not normally use the continuous with stative verbs. Stative verbs include:

verbs of thinking and feeling:

believe	love	recognise	understand
dislike	hate	remember	want

Give thanks to the LORD, for he is good; his love endures forever. Psalm 107:1 (NIV)

	know like	prefer realise	suppose think (= believe)	wish
verbs of th	e senses:			
	appear feel	look seem	smell sound	taste

• others:

agree	belong	need	own
be	disagree	owe	possess

We normally use the simple instead:

I understand you. (NOT I am understanding you.)

This cake tastes wonderful. (NOT This cake is tasting wonderful.)

EXERCISE 14: Write on the line the correct form of verb: present simple or present progressive

1.1	_ I can do the homework all by myself. (THI l	NK)					
2. She	to be a nice girl. (APPEAR)						
3.1	for a nonprofit organisation at the moment. (WORK)						
4. lan	a shower at the moment. Could you	a shower at the moment. Could you call back later ? (TAKE)					
5. Jack	in a few minutes. You have to hurry. (LEAVE)						
6.1	to go swimming during the hot summer months. (LOVE)						
7. That book	to me. Give it back. (BELONG)						
8.1	what you are saying, but I	it. (UNDERSTAND, NOT BELIEVE)					
9. My mum _	a day off during the summer months. (NOT GET)						
10. What	for a living ? (YOUR DAD, DO)						

EXERCISE 15: Complete the sentences with the correct form of the present tense of the verb in brackets!

	to get up very early. (LIKE)
2. I can see her . Sh	at the corner (WAIT).
3. She	me because I speak too quickly. (NOT UNDERSTAND)
4. We	our clothes in this wardrobe (KEEP).
5. Everybody	to class at nine o'clock (COME).
6. He	a letter to his boss at the moment (TYPE).
7. Not many peopl	e in the street. It's Sunday (WALK)

- 8. George well when he is not tired (WORK)
- 9. He . His eyes are open (NOT SLEEP)
- 10. My brother smoke. He says it's bad for you (NOT SMOKE)

PRACTICE THE FOLLOWING VOCABULARY

THE WEEK



THERE ARE 12 MONTHS IN A YEAR

January	February	March	April	May	June
01	02	03	04	05	06

July	August	September	October	November	December
07	08	09	10	11	12

EXERCISE 16: Spelling. Here are the days, months, and seasons with only vowel letters. Add the consonant letters

EXERCISE 17: Spelling. Find the months of the year in the wordsearch

Α	J	R	Е	В	M	Е	С	Е	D	F	Е	В	R	J
J	M	Α	0	С	T	0	В	E	R	D	E	С	Е	Α
M	Α	Р	R	1	L	D	Е	N	C	S	E	J	U	N
Α	Υ	Α	U	В	F	Y	L	U	J	U	N	F	J	U
1	Е	Α	Р	R	J	L	Q	J	J	М	J	В	Α	Α
Υ	F	T	S	J	G	U	A	M	A	Α	J		Z	R
0	O	Т	0	Е	R	В	F	E	В	R	U	Α	R	Y
S	Е	Р	T	Е	M	В	ш	R	M	O	G	٧	0	С
S	Е	N	0	V	Е	M	В	Е	R	Н	J	Α	N	1

CARDINAL AND ORDINAL NUMBERS IN ENGLISH

CARDINAL NUMBERS	ORDINAL NUMBERS
1. ONE	1st FIRST
2.TWO	2 nd SECOND
3.THREE	3 rd THIRD
4. FOUR	4 th FOURTH
5. FIVE	5 th FIFTH
6.SIX	6th SIXTH
7. SEVEN	7 th SEVENTH
8.EIGHT	8 th EIGHTH
9.NINE	9 th NINTH
10. TEN	10 th TENTH
11. ELEVEN	11th ELEVENTH
12. TWELVE	12 th TWELFTH
13. THIRTEEN	13th THIRTEENTH
14. FOURTEEN	14 th FOURTEENTH
15. FIFTEEN	15 th FIFTEENTH
16. SIXTEEN	16 th SIXTEENTH
17. SEVENTEEN	17th SEVENTEENTH
18 EIGHTEEN	18 [™] EIGHTEENTH
19 NINETEEN	19 th NINETEENTH
20 TWENTY	20 [™] TWENTIETH
21 TWENTY-ONE	21st TWENTY-FIRST
22 TWENTY-TWO	22 nd TWENTY-SECOND
23 TWENTY-THREE	23rd TWENTY-THIRD
24 TWENTY-FOUR	24th TWENTY-FOURTH
25 TWENTY-FIVE	25th TWENTY- FIFTH
26 TWENTY-SIX	26th TWENTY-SIXTH
27 TWENTY-SEVEN	27th TWENTY-SEVENTH
28 TWENTY-EIGHT	28th TWENTY-EIGHTH
29 TWENTY-NINE	29th TWENTY-NINTH
30 THIRTY	30th THIRTIETH
31 THIRTY-ONE	31st THIRTY-FIRST
32 THIRTY-TWO	32 nd THIRTY-SECOND
33 THIRTY-THREE	33rd THIRTY-THIRD
34 THIRTY-FOUR	34th THIRTY-FOURTH
35 THIRTY-FIVE	35 th THIRTY-FIFTH
36 THIRTY-SIX	36th THIRTY-SIXTH
37 THIRTY-SEVEN	37th THIRTY- SEVENTH
38 THRITY-EIGHT	38 th THIRTY- EIGHTH
	act
39 THIRTY-NINE	39th THIRTY-NINTH

EXERCISE 09:

Ordinal Number Names

Color the first scoop blue.

Color the ninth scoop yellow.

Color the tenth scoop red.

Color the second scoop green.

Color the fourth scoop purple.

Color the eighth scoop brown.

Color the third scoop orange.

Color the fifth scoop green.

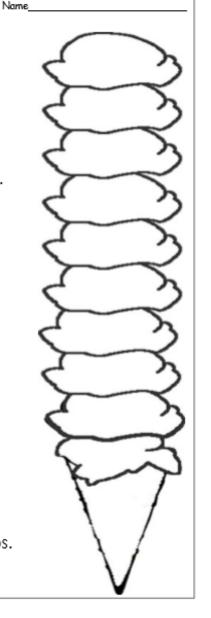
Color the sixth scoop brown.

Color the seventh scoop red.

I colored my cone

My cone has ____scoops.

http://www.worksheetplace.com @



EGRAPHY (OF THE NEW CONTENT INCLUDED IN THIS VERSION OF THE DOCUMENT)

https://agendaweb.org/exercises/verbs/present-forms.htm

https://agendaweb.org/verbs/present-simple/index.html

https://avi.cuaed.unam.mx/repositorio/moodle/pluginfile.php/3001/mod_resource/content/15/Contenido/index.html#tab3

https://jewniorclub.com/family-tree-genealogy/

https://learnenglish.britishcouncil.org/english-grammar-reference/personal-pronouns

https://learnenglish.britishcouncil.org/english-grammar-reference/present-continuous

https://www.englisch-hilfen.de/en/exercises/tenses/simple_present_s.htm

https://www.englisch-hilfen.de/en/exercises/tenses/simple_present_s2.htm

https://www.english-4u.de/en/grammar-exercises/personal-pronouns.htm

https://www.english-4u.de/en/grammar-exercises/possessive-adjectives.htm

https://www.english-grammar.at/online_exercises/tenses/t095-present-tense.htm

https://www.english-grammar.at/online exercises/tenses/t132-present-tense.htm

https://www.grammar.cl/Present/To_Be.htm

https://www.lexico.com/grammar/regular-and-irregular-verbs

https://www.myenglishpages.com/site_php_files/grammar-exercise-personal-pronouns.php